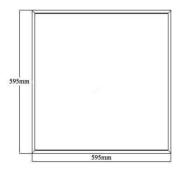


40W Backlit LED Panel Data sheet





Features

High luminous efficiency technology No flicker design

Grove backboard design

High CRI: Ra>80 UGR: ≤17 PF: >0.95

40W backlit Panel light specification

Size:595X595X37mm

Power: 40w

Lumen: 5600lm

Efficacy: 140 lm/w

SMD 2835 LED source:

Material: Aluminum + PMMA

Driver: **TUV CE**

CRI: > 80Ra

Power factor: >0.95

UGR: ≤17

Flicker: No flicker

Input voltage: AC85-265v

Color temerature: 2700-6500k

LED life time: 50000hour

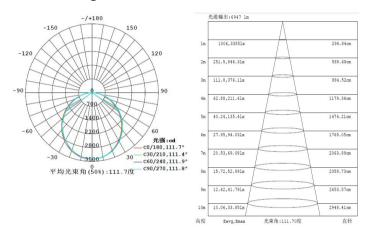
Warranty: 5 Years

package: 6pcs/CT

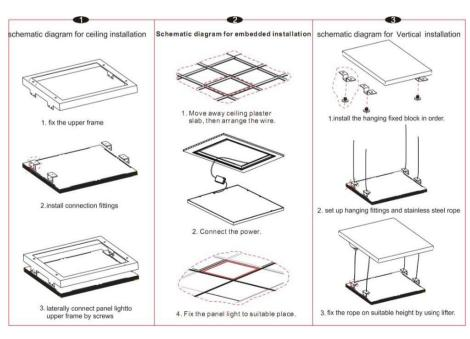
packing size: 650x140x850mm

C ∈ RoHS

Light distribution curve



3 options of Installation



Surfaced Recessed Suspended

Contact us: Tel:+86-755-83984608

Email: Billyzh@alflite.com

Specifications above are for reference only and may vary without prior notice